## SCALA2



**General description** 

Grundfos SCALA2 is a fully integrated, self-priming, compact waterworks for pressure boosting in domestic applications.

SCALA2 incorporates integrated speed control enabling the keeping of the perfect pressure at the taps, meaning that the pump performance will increase with increasing demand.

SCALA2 can be installed in three easy steps:

- 1. Connect the pipes.
- 2. Prime the pump.
- 3. Plug the pump into the power outlet and the pump will start.

Grundfos SCALA2 has all the components necessary to ensure a comfortable pressure:

- · intelligent controller
- · integrated speed-controlled drive
- · integrated pressure tank
- integrated sensors
- integrated non-return valve.

#### **Features**

SCALA2
Adjustable constant pressure
Low noise, < 47 dB(A) (in typical use)
Compact
Robust and reliable
Easy installation and self-priming
Dry-running protection

# **Applications**

Grundfos SCALA2 is designed for pressure boosting in one- and two-family houses and apartments.

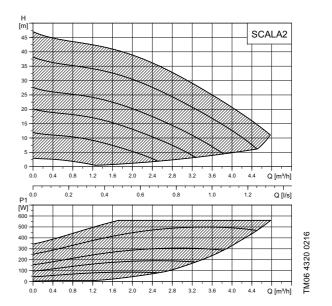
We recommend SCALA2 for the following applications:

- pressure boosting of city mains water
- · pressure boosting of water from roof tank
- · pressure boosting of water from break tank
- pressure boosting of water from ground tank
- water supply from shallow wells (< 8 m).</li>

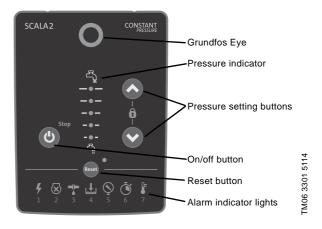
### **Performance**

SCALA2 is suitable for houses with up to three floors and eight tapping points.

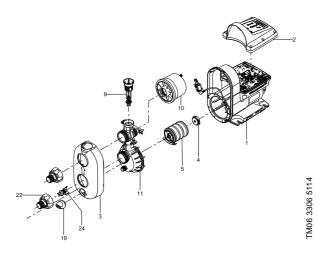
Accurate sizing of the pump can be based on the pump curve below and local norms and standards.



## **Control panel**



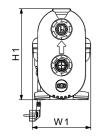
# **Exploded view**

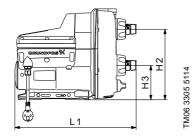


### **Materials**

Pos.	Component name	Material
1	Combined pump and stator housing	Aluminium, Composite and EN 1.4301 / AISI 304
2	Control box cover	Composite
3	Pump cover	Composite
4	Shaft seal	Carbon/Ceramic
5	Chamber stack (four stages)	Composite
9	Non-return valve, outlet	Composite
10	Pressure tank complete	Composite, Butyl and EN 1.4301/AISI 304
11	Connection part	Composite
19	Drain plug	Composite
22	Thread R 1" / NPT 1"	Composite
24	Non-return valve, inlet	Composite

## **Dimensional sketch**





Туре	H1 [mm] [inch]	H2 [mm] [inch]	H3 [mm] [inch]	W1 [mm] [inch]	L1 [mm] [inch]	Weight [kg] [lbs]
SCALA2	302	234	114	193	403	10
SCALAZ	11.9	9.2	4.5	7.6	15.9	22

### Thermal protection

SCALA2 incorporates current- and temperaturedependent motor protection.

### **Technical data**

Туре	Voltage [V] and Frequency [Hz]	I <sub>max.</sub> [A] and P1 [W]	Thread	Plug	Product number
SCALA2	1 x 200-240 50/60	2.3 - 2.8 550	R 1"	IEC type E & F, CEE7/7	98562862
				No plug (China)	98562863
				No plug	98562865
				IEC type I, AS/NZS3112	98562866
				IEC type G, BS1363	98562870
				IEC type I, IRAM 2073	98562872
SCALA2	1 x 208-230 60	2.3 - 2.8 550	- NPT 1"	NEMA 6-15P	98562817
SCALA2	1 x 115 60	5 - 5.7 560	- 141 1 1	IEC type B, NEMA 5-15P	98562818

## **Operating conditions**

Max. ambient temperature: 45 °C (113 °F).

55 °C (131 °F) for 1 x 200-

240 V, 50 Hz models.

Max. liquid temperature: 45 °C (113 °F).

Max. system pressure: 10 bar (145 PSI, 1 MPa): Max. inlet pressure: 6 bar (87 PSI, 0.6 MPa).

Max. head: 45 m (147 feet).

IP rating: X4D (outdoor installation). Pumped liquid: Clean, fresh water and

chlorinated water < 300

ppm.

# Markings and approvals

Safety approvals







Drinking water approvals





98880509 0216 ECM: 1166611

Subject to alterations.

